Periodic disclosure for the financial products referred to in Article 8, paragraphs 1, 2 and 2a, of Regulation (EU) 2019/2088 and Article 6, first paragraph, of Regulation (EU) 2020/852

Product name: UB EM Infra Legal entity identifier: 743700E2HG69BMXKTD04

Sustainable investment means an investment in an economic activity that contributes to an environmental or social objective, provided that the investment does not significantly harm any environmental or social objective and that the investee companies follow good governance practices.

The **EU Taxonomy** is a classification system laid down in Regulation (EU) 2020/852, establishing a list of environmentally sustainable economic activities. That Regulation does not lay down a list of socially sustainable economic activities. Sustainable investments with an environmental objective might be aligned with the Taxonomy or not.

Sustainability indicators measure how the environmental or social characteristics promoted by the financial product are attained.

Environmental and/or social characteristics

Did this financial product have a sustainable investment objective?

•• Yes	• 🗶 No
 It made sustainable investments with an environmental objective:% in economic activities that qualify as environmentally sustainable under the EU Taxonomy in economic activities that do not qualify as environmentally sustainable under the EU Taxonomy 	 It promoted Environmental/Social (E/S) characteristics and while it did not have as its objective a sustainable investment, it had a proportion of% of sustainable investments with an environmental objective in economic activities that qualify as environmentally sustainable under the EU Taxonomy with an environmental objective in economic activities that do not qualify as environmentally sustainable under the EU Taxonomy with a social objective
It made sustainable investments with a social objective:%	 It promoted E/S characteristics, but did not make any sustainable investments

To what extent were the environmental and/or social characteristics promoted by this financial product met?

The environmental and/or social characteristics promoted by this fund are:

- climate change mitigation, and
- sector and industry specific significant environmental and societal factors that would typically cause elevated ESG risks in the industry in question.
 - How did the sustainability indicators perform?
 - ...and compared to previous periods?


Promotion of climate change mitigation was measured by monitoring the carbon intensity and carbon risk indicators of the fund. The indicators are based on Sustainalytics and Morningstar ESG-databases and methodologies. The carbon intensity of the fund was lower, and the carbon risk exposure was lower than in the peer group Morningstar category consisting of similar funds. The carbon intensity of the fund remained steady during this reporting period. The indicators developed as follows, status in Q4 2022 and previous periods:

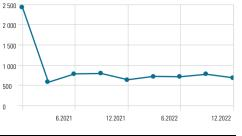


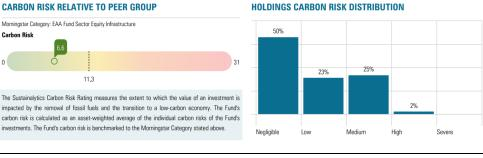
Morningstar Category: EAA Fund Sector Equity Infrastructure

Carbon Intensity

CARBON INTENSITY DEVELOPMENT

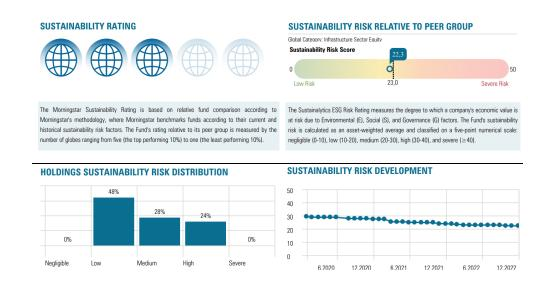






The adequate management and prevention of potential negative impacts caused by sector and industry specific significant environmental and societal factors that would typically cause elevated ESG risks in the industry in question, was measured by monitoring the ESG risk indicators of the fund. The indicators are based on ESGdatabases and methodologies of Sustainalytics and Morningstar. In assessment of the ESG risks the indicator takes intoo account to what kind of ESG risks a company is exposed to and how well it manages those risks. Significant sources of ESG-risk vary according to sector and industry. Low ESG-risks indicate that either a company's ESG-risk exposure is minor, or that it manages its risks well.

The overall ESG-risk of the fund was moderate, and the risk level was slightly lower than in the peer group Morningstar category comprised of similar funds. The ESG-risk of the fund continued to decrease in this reporting period. The indicators developed as follows, status in Q4 2022 and previous periods:





How did this financial product consider principal adverse impacts on sustainability factors?

The fund considered principal adverse impacts using a risk-based -approach. The principal adverse impacts are analyzed in connection with sustainability risks during the due-diligence process, and monitored during the investment. If anomalies such as exceptionally high values are detected in the analysis, the reasons behind them are investigated prior to investent. Potential investments with exceptionally high adverse impacts may be excluded from investments. At present limited data availability may limit the analysis of principal adverse impact. The principal adverse impact indicators of the fund Q4 2022:

PRINCIPAL ADVERSE IMPACT (PAI) INDICATORS		DATA COVERAGE
Mandatory Indicator – Greenhouse Gas Emissions: GHG Emissions, Scope 1 (CO2e Tonnes per Year)	5 523	99,1%
Mandatory Indicator – Greenhouse Gas Emissions: GHG Emissions, Scope 2 (CO2e Tonnes per Year)	1 683	99,1%
Mandatory Indicator - Greenhouse Gas Emissions: GHG Emissions, Scope 3 (CO2e Tonnes per Year)	20 327	99,1%
Mandatory Indicator – Greenhouse Gas Emissions: GHG Emissions, Scope 1–3 (CO2e Tonnes per Year)	27 533	99,1%
Mandatory Indicator - Greenhouse Gas Emissions: Carbon Footprint, Scope 1-3 (CO2e Tonnes per EURm Invested)	588	99,1%
Mandatory Indicator – Greenhouse Gas Emissions: Carbon Intensity, Scope 1–3 (CO2e Tonnes per EURm in Revenues)	4 298	99,1%
Mandatory Indicator - Greenhouse Gas Emissions: Exposure to Companies Active in the Fossil Fuel Sector (%)	22,6%	100,0%
Mandatory Indicator – Greenhouse Gas Emissions: Share of Non-Renewable Energy Consumption (%)	96,3%	32,6%
Mandatory Indicator - Greenhouse Gas Emissions: Share of Non-Renewable Energy Production (%)	6,5%	28,8%
Mandatory Indicator - Greenhouse Gas Emissions: Energy Consumption Intensity (GWh per EURm in Revenues)	-	0,0%
Mandatory Indicator - Biodiversity: Activities Negatively Affecting Biodiversity Sensitive Areas (%)	3,9%	100,0%
Mandatory Indicator - Water: Emissions to Water (Tonnes per EURm Invested)	0	15,4%
Mandatory Indicator - Waste: Hazardous and Radioactive Waste (Tonnes per EURm Invested)	2	70,7%
Mandatory Indicator - Social and Employee Matters: UN Global Compact Principles and OECD Guidelines Violations (%)	0,0%	100,0%
Mandatory Indicator - Social and Employee Matters: Lack of UN Global Compact and OECD Monitoring and Compliance Mechanisms (%)	1,8%	1,9%
Mandatory Indicator - Social and Employee Matters: Unadjusted Gender Pay Gap (%)	0,0%	3,9%
Mandatory Indicator - Social and Employee Matters: Ratio of Female to Male Board Members (%)	15,4%	100,0%
Mandatory Indicator - Social and Employee Matters: Exposure to Controversial Weapons (%)	0,0%	100,0%
Voluntary Indicator – Greenhouse Gas Emissions: Investments in Companies without Carbon Emission Reduction Initiatives (%)	80,4%	100,0%
Voluntary Indicator - Social and Employee Matters: Investments in Companies without a Human Rights Policy (%)	31,0%	87,8%



What were the top investments of this financial product?

LARGEST INVESTMENTS

Portfolio Date: 12/31/2022

	Sector	% Assets	Country
COSCO SHIPPING Ports Ltd	Industrials	4.0	CHN
Malaysia Airports Holdings Bhd	Industrials	4.0	MYS
Hong Kong and China Gas Co Ltd	Utilities	4.0	HKG
Guangdong Investment Ltd	Utilities	3.9	CHN
Bangkok Expressway and Metro PCL	Industrials	3.9	THA
ENN Energy Holdings Ltd	Utilities	3.9	CHN
International Container Terminal Services Inc	Industrials	3.9	PHL
Airports Of Thailand PLC	Industrials	3.9	THA
Companhia De Saneamento Basico Do Estado De Sao Paulo ADR	Utilities	3.8	BRA
Beijing Capital International Airport Co Ltd Class H	Industrials	3.8	CHN
China Merchants Port Holdings Co Ltd	Industrials	3.8	CHN
China Gas Holdings Ltd	Utilities	3.8	CHN
Energy Company of Minas Gerais ADR	Utilities	3.7	BRA
Jiangsu Expressway Co Ltd Class H	Industrials	3.7	CHN
Grupo Aeroportuario del Sureste SAB de CV ADR	Industrials	3.6	MEX

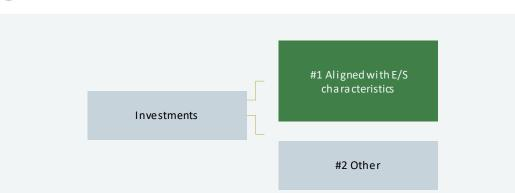
The list includes the investments constituting **the greatest proportion of investments** of the financial product during the reference period which is: year 2022



What was the proportion of sustainability-related investments?

The fund made investments that promote environmental and/or social characteristics and took these characteristics into account in all investment decisions (category #1). All investments were aligned with the environmental and/or social characteristics. all investments were covered by the application of the fund's exclusion criteria, positive selection based on environmental and social characteristics, stewardship and engagement activities, and the alignment with the OECD Guidelines for Multinational Enterprises and the UN Guiding Principles on Business and Human Rights, as well as their underlying conventions.

Category "#2 Other" included only currency hedges and cash positions that are necessary for the execution of the investment strategy.



What was the asset allocation?

#1 Aligned with E/S characteristics includes the investments of the financial product used to attain the environmental or social characteristics promoted by the financial product.

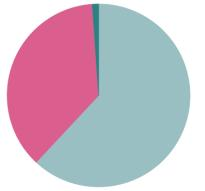
#20ther includes the remaining investments of the financial product which are neither aligned with the environmental or social characteristics, nor are qualified as sustainable investments.

In which economic sectors were the investments made?

The fund invested globally mainly in listed infrastructure companies in OECD countries.

Asset allocation describes the share of investments in specific assets.

INVESTMENT SECTOR DISTRIBUTION



	%
Industrials	62.0
Utilities	36.9
Energy	1.1
Total	100.0

PROPORTION OF INVESTMENTS INVOLVED IN FOSSIL FUELS

Thermal Coal Extraction Involvement	0.0%
Thermal Coal Power Generation Involvement	10.8%
Oil Sands Extraction Involvement	0.0%
Arctic Oil & Gas Exploration Involvement	0.0%
Oil & Gas Production Involvement	1.9%
Oil & Gas Generation Involvement	9.8%
Oil & Gas Products & Service Involvement	0.0%



What investments were included under "other", what was their purpose and were there any minimum environmental or social safeguards?

Category "#2 Other" included only currency hedges and cash positions that are necessary for the execution of the investment strategy. Minimum environmental and social safeguards did not apply to currency hedges and cash positions.



What actions have been taken to meet the environmental and/or social characteristics during the reference period?

The fund's investment process includes ESG-integration: The fund included information on environmental and social characteristics into the investment decision process and carried out positive selection of the investment targets based on environmental and social characteristics.

The fund promoted environmental and socialcharacteristics as an active owner by voting in the general meetings of the investee companies through ISS Proxy Voting service. The votes of the fund are cast based on a sustainability-promoting voting policy (<u>International Sustainability Proxy Voting Guidelines</u>). The votes are given to promote among others transparency, climate change mitigation and good

governance, as applicable to the themes of each meeting and votable ballot. In 2022 there were 7 meetings including voting, and the fund voted in 7 meetings on different markets as follows:

Market Breakdown

Market	Votable Meetings	Voted Meetings	Percentage
Brazil	3	3	100.00%
Chile	2	2	100.00%
Mexico	2	2	100.00%

In addition, the fund participated in United Banekr's general stewardship and engagement activities, including the CDP-campaign investor letters and Science Based targets -initiative (<u>https://www.cdp.net/en/campaigns/science-based-targets</u>)